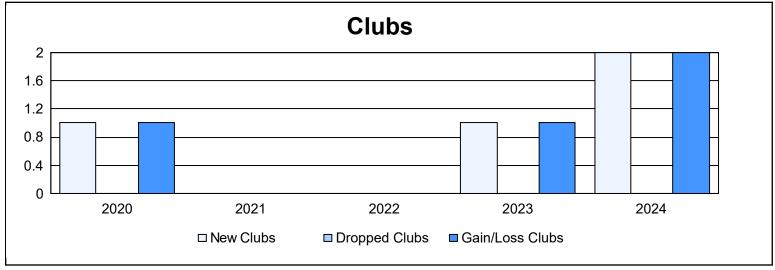
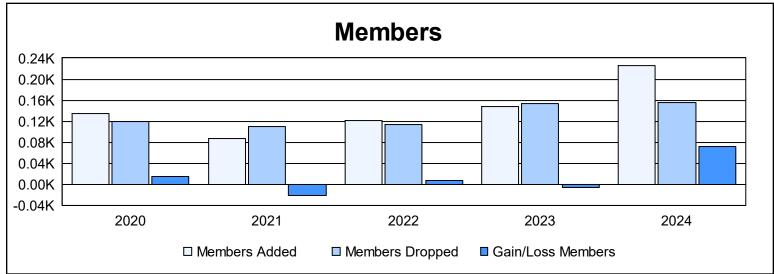
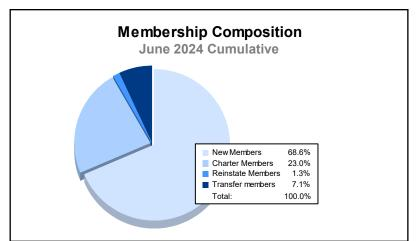
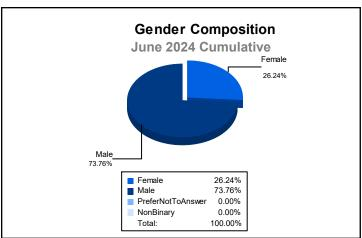
District 108IA3 As of June 2024 Cumulative

Year	New Clubs	Dropped Clubs	Gain/ Loss Clubs	New Members	Charter Members	Reinstate Members	Transfer Members	Total Member Added	Total Members Dropped	Gain/ Loss Members
2019-2020	1	0	1	92	30	4	8	134	119	15
2020-2021	0	0	0	81	0	0	6	87	109	-22
2021-2022	0	0	0	116	0	1	5	122	114	8
2022-2023	1	0	1	118	22	0	7	147	153	-6
2023-2024	2	0	2	155	52	3	16	226	155	71
Average	1	0	1	112	21	2	8	143	130	13









MBR0065 Page 2 of 2 8/14/2024 5:23:43PM